

# Contents

05	Introduction
06	Exterior
80	Interior
10	Performance
12	Technology and Safet
14	Optional Packages
16	Colours and Upholste
18	Volkswagen Accessor
20	5 Year Warranty
21	Volkswagen Choice
22	Specification Highligh





# **T-Roc**

There's no looking past the Volkswagen T-Roc when your lifestyle demands a featurepacked SUV that's big on quality and small in size. It's the right vehicle for any occasion – versatile enough to go anywhere, packed with latest levels of cutting-edge technology, and notable for its premium fit and finish.

The latest T-Roc features sharpened exterior styling that combines the strength and confidence of an SUV with distinctive design elements front to rear. Available in Style and R-Line model grades – and with the exhilarating T-Roc R available as the range-topper – the T-Roc has the performance to match its striking looks. Choose between two powerful and efficient TSI petrol engines for uplifting and reliable performance with every drive. And bolster power delivery and vehicle handing when you select the T-Roc's exhilarating 7-speed DSG gearbox and 4MOTION all-wheel drive.

Premium features are a hallmark of the T-Roc both inside and out. And there's an abundance of innovative technology to call upon, including the numerous driver safety and assistance systems contained in IQ.DRIVE\* with Travel Assist. A Digital Cockpit is a standard inclusion and presents essential vehicle information in a highly engaging and dynamic way. A tablet-style infotainment display puts the fun into every journey.

It's not just the range of features that set the T-Roc apart – it's the quality of its cabin and the precision of its equipment that makes it exceptional.

With its fresh styling, improved levels of digitalisation and connectivity, premium interior comfort and remarkably adept performance, the T-Roc is nothing less than the consummate small SUV.

### Exterior

Volkswagen's latest T-Roc features a fresh SUV design that shows off its enormous character. Both the T-Roc Style and R-Line variants have their own distinctive styling elements and can be further customised with a choice of vibrant paint finishes and the possibility of adding a contrasting black roof.

The T-Roc's expressive styling is apparent from the outset with its appealing grille bookended by striking LED Performance headlights with Light Assist technology that is effective at illuminating the road ahead. LED daytime driving lights add to the allure of the T-Roc's front end.

Bold wheel arches provide a strong visual impact when the T-Roc is viewed side-on. They help draw attention to attractive 18-inch Grange Hill alloy wheels on the Style variant and 18-inch Nevada alloy wheels (or optional 19-inch Black Misano alloy wheels) on the R-Line. Dark tinted rear side and rear windows add a hint of attitude to the T-Roc's overall appearance, particularly when combined with the T-Roc's black roof (standard in the Style and optional with the Black Style Package in the R-Line).

At the rear can be seen the T-Roc's unique LED tail lights, which are complemented by silver-painted rear bumper trim and a chrome strip in the Style variant. The T-Roc R-Line's sporty styling shines through with its R-Line rear bumper with diffusor and eye-catching chrome trim.

There's no mistaking the T-Roc's sharp styling and arresting design features when you see one on the road.



### Interior

Premium materials and impressive levels of innovative technology combine to make the T-Roc's cabin an example of modern comfort and practicality.

An appealing dashboard with decorative stitching contains a digitised cockpit and other high-quality equipment that will make you feel in total control. The T-Roc Style's comfort sport front seats with microfleece upholstery offer supreme comfort and support. Vienna Leather appointed upholstery^ can be chosen as an option, which also adds an electrically adjustable driver's seat with memory and the ability to heat the two front seats. The T-Roc R-Line has electrically adjustable and heated bolstered sport front seats with Nappa leather upholstery^.

Complementing the supple seats are dashboard and door inlays that act as striking design features in their own right. The inlays are available in vibrant 'Deep Iron Grey' gloss, a inlay colour for the Style variant, and 'Lava Stone' Black for the R-Line. Ceramique headlining in the Style and black headlining in the R-Line help create an alluring cabin space that you won't want to leave.

The T-Roc's touch-sensitive Climate Control panel and leather multi-function steering wheel with gearshift paddles, both standard inclusions, put vehicle controls immediately at the fingertips. The T-Roc R-Line offers progressive steering, which enhances both dynamic cornering and low-speed manoeuvring and parking.

^Leather appointed seats have a combination of genuine and artificial leather, but are not wholly leather.







### Performance

Whether you're taking short trips around town or cruising at highway speed, you can rely on the T-Roc's drivelines to deliver effortless, smooth and efficient propulsion.

The 1.4-litre 4-cylinder turbocharged TSI petrol engine in the T-Roc Style may be modest in cubic capacity but delivers an impressive 110kW of power and 250Nm of torque, perfect for all types of driving. The engine is paired with an 8-speed automatic gearbox to give a highly economical combined fuel consumption figure of 6.3L/100km. That type of performance will have you driving multiple trips before you think about stopping at a petrol station.

The larger 2.0-litre 4-cylinder turbocharged TSI petrol engine in the T-Roc R-Line is capable of greater output while still being exceedingly efficient. It delivers 140kW of power and 320Nm of torque for a combined fuel consumption figure of 7.3L/100km.

The T-Roc R-Line's 7-speed Direct Shift Gearbox (DSG) combines the convenience of an automatic transmission with the precision of a manual, offering fast and seamless gearshifts and predicting your next gear change. Meanwhile, 4MOTION all-wheel drive technology ensures the T-Roc R-Line enjoys optimum traction by continually adjusting power distribution to the front and rear axles as needed. It's a must-have when driving on challenging surfaces.

\*\*Fuel consumption figures according to ADR 81/02 derived from laboratory testing. Factors including but not limited to driving style, road and traffic conditions, environmental influences, vehicle condition and accessories fitted, will in practice in the real world lead to figures which generally differ from those advertised. Advertised figures are meant for comparison amongst vehicles only.



## Technology & Safety

Few vehicles offer a range of exciting technology as standard quite like the latest T-Roc. Whether it's to keep you safe or keep you entertained, the T-Roc has you covered.

Safety systems in the T-Roc, like in any other Volkswagen, are second to none. IQ.DRIVE\* is the name Volkswagen gives to the comprehensive array of driver assistance and safety features it includes in its vehicles. Intelligent IQ.DRIVE\* technology is offered across the T-Roc range, providing comprehensive peace of mind for driver and passengers alike.

Central to the IQ.DRIVE<sup>\*</sup> system is Travel Assist<sup>\*</sup>, which allows for partially automated driving at a range of speeds. Travel Assist<sup>\*</sup> uses a camera and radar to monitor the space in front of the vehicle and create a comfortable driving experience. Travel Assist works with Lane Assist<sup>\*</sup> to keep the T-Roc centred within its lane and Adaptive Cruise Control (ACC)<sup>\*</sup> to keep the vehicle a safe distance from the one in front. It's never more useful than on long, tiring journeys or in stop-start traffic requiring frequent braking.

Anyone who takes a drive in the T-Roc will see it wears its digital innovation proudly. Front and centre on the dashboard is a 8-inch Discover Media navigation system, which features a high-definition touchscreen display.

The T-Roc's infotainment system integrates harmoniously with a highly customisable Digital Cockpit Pro instrument cluster that puts essential information right in front of the driver and which is operable via the multi-function steering wheel.

\*Safety technologies are designed to assist the driver, but should not be used as a substitute for safe driving practices.







### **Optional Packages**

The T-Roc incorporates an outstanding array of features as standard, but you can always customise your T-Roc further with an optional package.

A Black Style Package is available for the R-Line variant, which adds extra premium styling features such as a black roof paint finish, black roof rails, black 19-inch alloy wheels, and additional black exterior and interior styling details. Adaptive Chassis Control allows you to quickly adjust the T-Roc's damping settings to suit your driving style. A beats premium audio system is also included in the package.



An optional Leather Upholstery Package is available for the T-Roc Style. Nestle into luxurious surrounds with Vienna leather appointed upholstery<sup>^</sup>. Front seats are able to be heated when the package is selected, and an electrically adjustable driver's seat with memory makes it easy to find and store an optimal driving position.

Also optional is electrically operated tailgate with 'Easy Open & Close' function, which simplifies the process of opening the tailgate when your hands are full.

T-Roc owners wanting the comfort and practicality of a Panoramic Electric Glass Sunroof can add it as an optional extra. Open up the sunroof to feel the warmth of the sun on your skin or to let fresh air ventilate the cabin.



### **T-Roc Style Colours & Upholstery**

There's an enticing range of paint colours available for the T-Roc, including Kings Red Premium Metallic, Pyrite Silver Metallic and Petroleum Blue Metallic (Style only). Several other alluring metallic colours are on offer, as is Pure White and Deep Black Pearl Effect (R-Line only). The T-Roc comes with a black roof and door mirrors in the Style variant and as part of the Black Style Package in the R-Line.

Seats in the Style variant are clad in high-quality Microfleece upholstery, with the option of Vienna leather<sup>^</sup> appointed upholstery. Choose the R-Line variant and Nappa leather<sup>^</sup> appointed upholstery is standard.





Pure White



Petroleum Blue M



Kings Red PM



Ravenna Blue M



Pyrite Silver M



Indium Grey M



**01** Black-Anthracite microfleece seat upholstery **02** Grey-Black Vienna leather appointed seat upholstery



Please note that metallic and pearl effect paint are optional at extra cost. The print process does not allow for exact reproduction of the exterior or the upholstery colours. Please contact your Volkswagen Dealer for further information on colours and upholstery combinations.

^Leather appointed seats have a combination of genuine and artificial leather, but are not wholly leather.

### **T-Roc R-Line Colours & Upholstery**



Pure White



Indium Grey M

Kings Red PM




Deep Black PE



Lapiz Blue PM



Pyrite Silver M



**01** Black Nappa leather appointed seat upholstery

### Accessories

Volkswagen Genuine Accessories ensures your Volkswagen remains 100% Volkswagen. The extensive range of T-Roc Genuine Accessories provides you with the opportunity to adapt your T-Roc even more precisely to your individual needs. From interior to exterior solutions, Volkswagen Genuine Accessories perfectly compliment your T-Roc.

















\*The Volkswagen Universal Traffic Recorder App (UTR App) is only for use in combination with the Universal Traffic Recorder (UTR/Dashcam) of Volkswagen Genuine Accessories. Its capabilities include live viewing, data management, a car finder function and being able to adjust the recorder's settings. All functions of the Volkswagen UTR app require an active data service between the Universal Traffic Recorder and your smartphone. Configurations vary by model (Front only or Front/Rear camera). Consult your local Volkswagen Dealer for further information. The UTR App is compatible with all Apple IOS devices and Android devices up to and including Android 11.

01 Universal Traffic Recorder - Dash Cam\* 02 Door sill protection film 03 Luggage compartment tray 04 Roof racks

05 Rubber floot mate 06 Mudflaps

- **07** Loading sill protection plate
- 08 Tailgate protective strip













13



Overseas models are shown for illustrative purposes only. Optional accessories are available at an extra cost. Please note that the above accessories may have an effect on fuel efficiency. Items such as tablets and sports equipment are for illustration purposes only and are not available for purchase from Volkswagen Group Australia or its dealers. For a full range of Volkswagen Genuine Accessories, please visit www.volkswagen.com.au.

09 Volkswagen Dynamic Hub cap **10** Urban loader roof box 11 Roof box range

12 Bike carrier 13 Ski and snowboard carrier 14 Volkswagen Boot organiser





### **5** years Unlimited Kilometre Warranty

At Volkswagen, we pride ourselves on the highest quality standards that come with German engineering.

We back this commitment with a 5 year unlimited kilometre warranty on all new Volkswagen vehicles<sup>1</sup>.



## 1 year **Roadside Assist**

Every new Volkswagen comes with a 1 year Roadside Assist membership<sup>2</sup>.

That's 24 hour roadside assistance. emergency accommodation, car rental and towing as well as property and other assistance, all included for added peace of mind.

Volkswagen Care Plans

Volkswagen Care Plans<sup>3</sup> have you covered for your first 3 or 5 scheduled services, providing you savings off the total Assured Service Pricing RRP. It's convenient, hasslefree scheduled servicing easily available for purchase at your local Volkswagen Dealer.

# Assured Service Pricing

Assured Service Pricing<sup>4</sup> gives you the transparency of knowing how much your service will cost up front.

Our Volkswagen Dealers have access to the latest diagnostic equipment and tools. Plus, they use Volkswagen Genuine Parts<sup>®</sup> to ensure your Volkswagen stays a Volkswagen.

You're in safe hands at your Volkswagen Dealer when it comes to servicing.

1. Conditions and exclusions apply, see https://www.volkswagen.com.au/en/owners-service/warranty.html. Your rights under this warranty are provided in addition to, and in some cases overlap with, consumer guarantees under the Australian Consumer Law and do not limit or replace them.

2. Volkswagen Roadside Assist membership is provided by AWP Australia Pty Ltd ABN 52 097 227 177 trading as Allianz Global Assistance. Whenever you request roadside vehicle assistance under your membership, you will be making that request to Allianz Global Assistance, who will provide the services under an arrangement with Volkswagen Group Australia Pty Limited ABN 14 093 117 876. The terms and conditions contain exclusions and limitations, please visit https://www.volkswagen.com.au/en/owners-service/roadside-assist.html.

3. Volkswagen Care Plans are available for purchase at https://www.volkswagen.com.au/en/owners-service/service-repairs-parts/care-plans.html or from participating authorised Volkswagen Dealers for Eligible Vehicles and covers standard items as contained in each scheduled service interval only. The service intervals occur every 15,000 KM/12 months (whichever occurs first) for all models except MY18 to current Crafter vehicles and MY21 and MY22 Amarok vehicles, which are scheduled to occur every 20,000 km/12 months (whichever occurs first). These Care Plans can only be purchased prior to the first scheduled service and up to 22,500 km/15 months (whichever occurs first) for all models except MY18 to current Crafter vehicles and MY21 and MY22 Amarok vehicles which is 30,000 km/15 months (whichever occurs first). The timeframe takes effect from when the vehicle is first reported in our system as 'sold'. Discount structure varies by model. For details of what is not included in a scheduled service, please refer to the program terms and conditions.

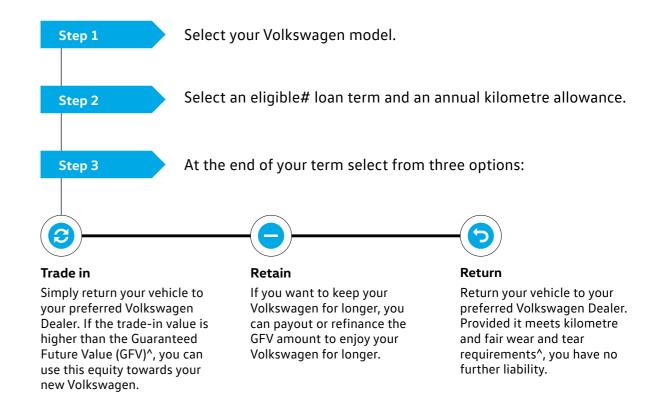
4. Assured Service Pricing applies to the first 5 standard scheduled services of your vehicle which are scheduled to occur at every 15,000 km/12 month interval (whichever occurs first) or for MY18 to current Crafter vehicles and MY21 and MY22 Amarok vehicles only, 20,000kms/ 12 month interval (whichever occurs first). Volkswagen will publish the maximum price for a specified Scheduled Service on 1st February each year (or first business day after this date), and pricing will remain fixed for 12 months only. For more details on the Eligible Model's, pricing, items not included and for full terms and condition, please see https://www.volkswagen.com.au/app/locals/service-pricing-guide.

Guarantee the minimum future value of your Volkswagen

# Volkswagen Choice<sup>^</sup>

Naturally we understand that your Volkswagen represents a valuable investment, so we understand that you want to maintain it in premium condition. Volkswagen Choice<sup>^</sup> is a finance program tailored to the requirements of Volkswagen owners by providing assurance around your Volkswagen's future value<sup>^</sup>, whilst offering simple monthly instalment financing options.

Whether you are selecting your new Volkswagen for business or personal use, you can choose the contract term that best suits your requirements. Enjoy the confidence that comes from having locked in a minimum value up front to be attributed to your vehicle at the end of your contract<sup>^</sup>. There are also no account keeping fees with a fixed interest rate.



^Volkswagen Guaranteed Future Value consists of an option to return your vehicle to Volkswagen Financial Services (VFS) ABN 20 097 071 460, Australian Credit Licence 389344, at the end of the term and requires VFS to purchase the vehicle at an agreed price determined by VFS, known as the Guaranteed Future Value (GFV). #Eligible loan terms include 12-60 months, vary by model and are subject to change, ask dealer for more information. At the end of the term, you can elect to: (1) trade-in; (2) return; or (3) retain the vehicle by paying the GFV, which is a lump sum owed to VFS at the end of the loan term after all repayments have been made. You will be liable for any loan contract deficit and additional charges if you exceed the nominated kilometre allowance and/or the vehicle is not in an acceptable condition. Available on new and demonstrator Volkswagen vehicles for selected models. Contact your Official Volkswagen Dealer to verify eligible vehicles for this program. Fleet, government, rental buyers, hire car and chauffeur companies excluded.

## T-Roc Model Range

Style Specification highlights in addition to CityLife	R-Line Specification highlights in addition to Style	
1.4L TSI 110kW	2.0L TSI 140kW	
<ul> <li>Front Assist with Pedestrian Monitoring</li> <li>Travel Assist, ACC and Lane Assist</li> <li>Side Assist with Rear Traffic Alert</li> <li>Park Assist and Rear View Camera (RVC)</li> <li>Performance LED headlights with Light Assist</li> <li>18" alloy wheels</li> <li>Digital Cockpit Pro</li> <li>Discover Media 8" navigation system</li> <li>Voice control</li> <li>Wireless App-Connect and Wireless Charging</li> <li>Digital Radio DAB+</li> <li>Leather multi-function steering wheel with gearshift paddles</li> <li>Keyless Access</li> <li>Rain sensing wipers and Auto dimming rear-view mirror</li> <li>Dual zone climate control air conditioning</li> <li>Sport comfort front seats with microfleece upholstery</li> <li>Driving profile selection</li> <li>Black roof paint finish and chrome roof rails</li> <li>Dark tinted rear and rear side windows</li> </ul>	<ul> <li>4MOTION Active Control</li> <li>R-Line exterior and interior styling</li> <li>18" alloy wheels</li> <li>Sports suspension</li> <li>Progressive steering</li> <li>Sport front seats</li> <li>Nappa leather appointed upholstery^</li> <li>Heated front seats</li> <li>Electrically adjustable driver's seat with memory</li> </ul>	
8 Speed Automatic Front wheel drive	7 Speed DSG 4MOTION All-wheel drive	
Optional Metallic, Premium Metallic and Pearl Effect paint finishes		
<b>Optional Leather upholstery package</b> Vienna Leather appointed upholstery^ , electrically adjustable driver's seat with memory, heated front seats	<b>Optional Black Style Package</b> Black interior and exterior styling details, Black roof paint finish, 19" Alloy wheels (Black), Adaptive Chassis Control, beats premium audio system	

Optional Electric tailgate with Easy Open and Close functions

Optional Panoramic Electric Glass Sunroof

For a comprehensive list of features and specifications, please refer to www.volkswagen.com.au \*Safety technologies are not a substitute for a driver's responsibility for the vehicle. ^Leather appointed seats has a combination of genuine and artificial leather, but are not wholly leather. ~App-Connect featuring wireless Apple CarPlay<sup>®</sup> and wireless Android Auto™ is compatible with the latest versions of iOS and Android, active data service required, optional connection cable (sold separately). MY23



# **T-Roc**

Volkswagen Group Australia Pty Ltd 895 South Dowling Street, Zetland NSW 2017 ABN 14 093 117 876

Printed in Australia October 2023

Publication: VWTROCMY24

Important information

Apple CarPlay<sup>®</sup> is a registered trade mark of Apple Inc. Android Auto<sup>™</sup> is a registered trade mark of Google Inc. MirrorLink<sup>®</sup> is a registered trade mark of Car Connectivity Consortium LLC. Bluetooth<sup>®</sup> is a registered trade mark of Bluetooth SIG Inc. Alcantara<sup>®</sup> is a registered trade mark of Alcantara 5.p.A

Volkswagen is distributed by Volkswagen Group Australia Pty Ltd (ABN 14 093 117 876) of 895 South Dowling Street, Zetland NSW 2017. Specifications are as planned at October 2023, for Model Year 2024 and are subject to change without notice or obligation. All information is this specification sheet is correct at the time of publication, however variations may occur from time to time and Volkswagen, in so far as it is permitted by law to do so, shall not be liable in any way as a result of any reliance by any person on anything contained in this brochure sheet. Authorised Volkswagen Dealers will provide up-to-date information on model application, design feature, prices, and availability on request.

# **T-Roc** Specifications

EUI-58F

EUF-90K

E.

 $L_{1}$ 



#### S Standard O Optional - Not Available P Package \* Safety technologies are designed to assist the driver, but should not be used as a substitute for safe driving practices.

### Safety and Driver Assistance

Airbags		
Driver and front passenger airbags	<u> </u>	<u> </u>
Driver and front passenger side airbags	<u> </u>	<u> </u>
Curtain airbags, front and rear	S	S
Anti-theft		
Electronic engine immobiliser	S	S
Body		
Fully galvanised body with 12 year corrosion perforation warranty	S	S
Door side impact protection	S	S
Rigid safety cell with front and rear crumple zones	S	S
Brakes		
Automatic flashing brake lights activated in emergency braking situation	S	S
Auto hold function	-	S
Anti-lock Braking System (ABS)	S	S
Brake Assist	S	S
Electronic Brake-pressure Distribution (EBD)	S	S
Electro-mechanical parking brake	<u>S</u>	S
Hill Start Assist (HSA)	S	-
Multi-collision brake	S	S
Child restraints Child seat top tether anchorage points (3)	S	S
ISOFIX child seat anchorage points, outer rear seats	<u>s</u>	<u>S</u>
	J	
Head restraints		
Front safety optimised head restraints, height adjustable	S	S
Rear head restraints height adjustable (3)	S	S
IQ.DRIVE'		
Adaptive Cruise Control (ACC) with stop and go function	S	S
Automatic kerb function when reversing, passenger's side exterior mirror	S	S
Distance warning display	S	S
Driver Fatigue Detection system	S	S
Emergency Assist	S	S
Front Assist with Pedestrian Monitoring function	S	S
Lane Assist, lane departure warning system	S	S
Manoeuvre braking, front and rear	S	S
Park Assist, parking bay and parallel parking assistance	S	S
Parking distance sensors, front and rear with acoustic warning and audio volume level reduction	S	S
when sensor warning is activated		
Optical Parking System (OPS) in infotainment screen display	S	S
Rear View Camera (RVC) with static guidance lines	S	S
Side Assist with Rear Traffic Alert	S	S
Travel Assist	S	S
Seat belts		
Front height adjustable with pre-tensioners and belt force limiters	S	S
Visual and acoustic warning for front and rear seat passenger seat belts not fastened 3 point seat belts for all passengers	<u> </u>	<u> </u>

Warning triangle

S

S

### Safety and Driver Assistance Cont.

Style R-Line

Locking		
Keyless Access, keyless entry and starting system including starter button	S	S
Remote central locking (separate release for luggage compartment)	S	S
Programmable locking functions	S	S
One touch lock / unlock for driver	S	S
Child safety locks on rear doors	S	S
Fuel filler flap lock/unlock by remote, push to open	S	S

#### Traction control

Anti-Slip Regulation (ASR)	S	S
Electronic Differential Lock (EDL)	S	S
Electronic Stabilisation Program (ESP)	S	S
Extended Electronic Differential Lock (XDL)	S	S
Hill Descent Control	-	S
4MOTION all-wheel drive	-	S

### **Exterior Equipment and Styling**

Style R-Line

#### **Exterior Highlights**

Exterior ingitights		
Body coloured exterior rear view mirrors	-	S
Black exterior rear view mirrors	S	Р
Black textured lower door panels	S	-
Black textured wheel arch extensions	S	S
Body coloured bumper bars and door handles	S	S
Bumpers with silver metallic and black textured underbody cladding	S	-
R-Line bumpers, body-coloured lower bumper, door and side sill panels	-	S
Chrome lower body strips	S	-
Chrome roof line body strip	S	S
Chrome bumper trims, left and right	S	S
Lower air intake and radiator grille with black inserts	S	S
Radiator grille with upper and lower chrome strips	S	S
R-Line nameplates on front guards and radiator grille	-	S
R-Line rear bumper with black sports diffuser	-	S
Rear roof spoiler with black textured aerodynamic extensions	S	S

#### **Exterior Lighting**

Coming / leaving home function	S	S
Combined headlight and fog light switch	S	S
Daytime driving lights LED, mounted in lower front bumper	S	S
Fog lamp, rear	S	S
LED performance headlights for low and high beam with automatic self-levelling	S	S
Light Assist, automatic high beam headlight function	S	S
Low light sensor with automatic headlight function	S	S
Rear tail lights, LED	S	S
Static cornering lights	S	S
Surround lighting with welcome light (projection from door mirror)	S	S





### Exterior Equipment and Styling Cont.

Style R-Line

### Comfort and Convenience Cont.

Style R-Line

Roof		
Roof rails, black	-	Р
Roof rails, chrome	S	S
Paint		
Contrasting Black roof	S	P
Gloss paint finish	S	S
Metallic / Pearl Effect paint finish	0	0
Premium Metallic paint finish	0	0

#### Tinted Glass

Darkened rear tail light clusters	S	S
Dark tinted rear side window and rear window glass, 65% light absorbing	S	S
Heat insulating tinted glass	S	S

#### Wheels

Alloy wheels (Grange Hill) 18x7" with 215/50 R18 tyres	S	-
Alloy wheels (Nevada) 18x7" with 215/50 R18 tyres	-	S
Anti-theft wheel bolts	S	S
Low tyre pressure indicator	S	S
Weight and space saving spare wheel	S	S

### **Comfort and Convenience**

Style F	l-Lin
---------	-------

Armrest		
Front centre armrest, adjustable with storage box and rear air outlets (2)	S	S
Rear seat centre armrest with cup holders (2) and load through provision	S	S

Air conditioning		
Air conditioning, dual zone automatic climate control	S	S
Air quality and humidity sensor with automatic air recirculation	S	S
Air Care air cleaning function	S	S
Allergen, dust and pollen filter	S	S
Rear seat air vents, located on back of centre armrest storage compartment	S	S
Touch slider temperature controls	S	S
Comfort indicator function (1 x touch = 3 x flash)	S	S

#### Cuphelders

Cup holders		
Front (2)	S	S
Rear (2)	S	S
Bottle holders in front door pockets	S	S

#### **Driving profile selection**


Eco, Sport, Normal and Individual driving modes	S	S
4MOTION Active Control	-	S

Floor mats		
Front and rear, carpet	S	5
Grab handles		
Soft fold away grab handles, front and rear	S	S
In car entertainment and technology		
Digital Cockpit Pro		
Colour digital display with multiple customisable views of speedometer, tachometer, navigation,	S	S
driving data, audio, telephone and driver assistance systems		
Discover Media audio and satellite navigation system		
8.0" colour capacitive touch screen display with smartphone style HMI, proximity sensor, gesture	S	S
and voice control, AM/FM radio, 2D and 3D (bird's eye) map views, compatible with MP3, WMA and		
AAC music files, digital clock, car menu with convenience and service settings, security coded		
App-Connect~ USB interface for Apple CarPlay <sup>®</sup> and Android Auto™	<u> </u>	<u> </u>
Wireless App-Connect~ for Apple CarPlay <sup>®</sup> and Android Auto™	<u> </u>	<u> </u>
Audio, telephone, cruise control and Multi-Function Display controls mounted on steering wheel	S	S
Bluetooth® phone connectivity and audio streaming, multiple devices. Operation via infotainment	S	S
screen or Multi-Function Display		
DAB+ Digital radio reception	<u> </u>	<u> </u>
Inductive wireless charging	<u> </u>	<u> </u>
Speakers, front and rear (6)	S	<u> </u>
2 USB-C ports in the front, 2 USB-C charging sockets on the centre console in the rear	S	S
Interior Highlights		
Aluminium finish accelerator and brake pedals		<u> </u>
Black headlining and pillar trim		<u> </u>
Chrome highlight trim on headlight switch and exterior mirror switch	<u> </u>	<u> </u>
Chrome highlight trim on power window switches	<u> </u>	S
Decorative inlays, "Deep Iron Grey" gloss finish to dashboard, centre console and front door trims	S	
Decorative inlays, "Lava Stone Black" gloss finish to dashboard, centre console and front door trims		<u> </u>
Front door sill scuff plates with R-Line logo	-	<u> </u>
Gearshift knob with leather and aluminium finish	S	S
Interior Lighting		
With time delay	S	S
LED front reading lights (2) and rear passenger reading lights (2)	S	S
LED ambient lighting (White)	S	S
Driver and front passenger foot well lighting	S	S
Luggage compartment		
Load restraining hooks	S	S
Luggage compartment light	S	S
Luggage cover, removable	S	S
Shopping bag hooks	S	S
Variable luggage compartment floor level	S	-
Mirror		
Mirrors Automatic dimming interior rear-view mirror	S	S
Electrically adjustable, foldable and heated exterior mirrors	<u> </u>	<u> </u>
LED turn indicators integrated in exterior mirrors	<u> </u>	<u> </u>
LED turn indicators integrated in exterior mirrors		

### Comfort and Convenience Cont.

Style R-Line

Electro-mechanical, vehicle speed and steering input sensitive	S	S
Progressive steering		S
Seating		
Comfort sport front seats	S	-
Sport front seats with additional side bolstering		S
Electric adjustment for driver's seat with 3 position memory	Р	<u>s</u>
Heated front seats	P	S
Height adjustment for front seats	S	S
Lumbar adjustment for driver's seat, electrically adjustable	P	S
Lumbar adjustment for driver's seat, manually adjustable	S	-
Lumbar adjustment for front passenger seat, manually adjustable	S	S
Rear seat centre armrest with cup holders (2) and load through provision	S	S
Split folding rear seat backrest (40/60)	S	S
Steering Wheel		
3 spoke leather covered steering wheel with brushed aluminium inserts	S	S
Audio, driver assistance system and Multi-Function Display controls	S	S
Gearshift paddles	S	S
Height and reach adjustable steering wheel	S	S
Storage		
Centre console storage compartment under armrest	S	S
Glove compartment with illumination	S	S
Compartment in dashboard console containing wireless charging pad	S	S
Drawer under driver's seat	S	-
Front door pockets with bottle holders	S	S
Front seat backrest storage pockets	S	S
Rear door pockets	S	S
Transmission		
8 speed automatic transmission with sport mode and Tiptronic function	S	-
7 speed Direct Shift Gearbox (DSG) with sport mode and Tiptronic function		S
Upholstery		
Microfleece seat upholstery	S	-
Nappa leather appointed seat upholstery~		S
Vanity Mirrors		
Driver's and passenger's side vanity mirrors in sun visor with ticket holder	S	S
Illuminated on driver's and passenger's side	S	S
Windows		
Power front and rear, with roll-back function and one-touch up-down	S	S
Remote operated convenience close and open feature (programmable)	S	S
Wipers		
2 speed aero windscreen wipers with wash/wipe	S	S
Rain sensor	S	S
Rear window with wash/wipe and intermittent wipe	S	S
12V socket		
Centre console	S	S



Optional Packages	Style	R-Line
Black Style package		
Adaptive Chassis Control		
Alloy wheels (Misano Black) 19x8" with 225/40 R19 tyres (4)		
Beats 300W premium audio system with 8-channel digital amplifier and subwoofer		
Black door mirrors		_
Black roof line body strip	-	0
Black roof rails Contrasting Black roof paint fnish		
Film in carbon look on the rear (C) pillars		
Interior air vents and infotainment system with black surrounds		
Electrically operated tailgate		
Electrically operated automatic opening and closing of the tailgate with Easy Open and Close functions	0	0
Leather package		
Electric adjustment for driver's seat with 3 position memory		
Heated front seats		
Lumbar adjustment for driver's seat, electrically adjustable	0	_
Vienna leather appointed seat upholstery	0	-
Leather appointed seats has a combination of genuine and artificial leather, but are not wholly leather		
Please note the driver's under seat storage drawer is removed with this option		
Sunroof		
Panoramic glass sunroof, electrically slide and tilt adjustable with integrated wind deflector and sunblind	0	0





### **Colours & Upholstery - Style**



Pure White



Kings Red PM



Pyrite Silver M



Petroleum Blue M



Ravenna Blue M



Indium Grey M



Style Black-Anthracite microfleece seat upholstery



Grey-Black Vienna leather appointed seat upholstery

Leather appointed seats have a combination of genuine and artificial leather, but are not wholly leather.

T-Roc Style exterior paint finishes feature a contrasting Black paint finish to the roof and exterior door mirrors. Please note: Metallic (M), Premium Metallic (PM) and Pearl Effect (PE) paint are optional at additional cost. The print process does not allow for exact reproduction of the exterior or the upholstery colours. Please contact your Volkswagen Dealer for further information on colours and upholstery combinations.

### **Colours & Upholstery - R-Line**



Pure White



Kings Red PM



Pyrite Silver M



Lapiz Blue PM



Indium Grey M



Deep Black PE



**R-line** Black Nappa leather appointed seat upholstery

Leather appointed seats have a combination of genuine and artificial leather, but are not wholly leather.

Please note: Metallic (M), Premium Metallic (PM) and Pearl Effect (PE) paint are optional at additional cost.

The print process does not allow for exact reproduction of the exterior or the upholstery colours. Please contact your Volkswagen Dealer for further information on colours and upholstery combinations.

Style

R-Line

type         4 cylinder inline turbcharged direct injection petrol with engine Start/Stop system and bake energy recuperation."         4 cylinder inline turbcharged direct injection petrol with engine Start/Stop system and bake energy recuperation."           Installation         Front transverse         Front transverse         Front transverse         Ref (Ref (Ref (Ref (Ref (Ref (Ref (Ref (	Engine	1.4 litre TSI	2.0 litre TSI
Cubic capacity. Ittres/cc         2.01984           Max power, WW @pm         110 @ 5000         10 @ 020-6000           Max power, WW @pm         250 @ 150-4000         320 @ 1450-4200           Emission icontol         Three way catabult converter and lambda probes         Three way catabult converter and lambda probes           Emission level-         Eu6         Eu6         Eu6           Fuel type (Recommended)         95 R0N minimum         95 R0N minimum         95 R0N minimum           Transmission         8 Speed Automatic         7 Speed DSG         7 Speed DSG           Online Muches         8.7         7.2         7.2           Fuel Consumption         6.3         7.3         7.3           Combined, L100km         6.3         7.3         7.3           Consumption         5.4         6.3         6.3         7.3           Cub tarsk urban, L100km         5.4         6.3         6.3         7.3           Cub tarsk urban, L100km         5.4         6.3         6.3         7.3           Cub tarsk urban, L200km         5.4         6.3         6.3         5.5           Running Gear         5.4         6.3         5.5         5           Steering         Electro-mechanical power assited rack & pini	Туре		4 cylinder inline turbocharged direct injection petrol with engine Start/Stop system and brake energy recuperation.*
Max pover, Mi @ rpm         110 @ 3000         100 @ 4200-6000           Wax torque, Min @ rpm         2300 1450-4200         3200 1450-4200           Exhaust emission control         Three way catalytic converter and lambda probes         Three way catalytic converter and lambda probes           Emission level-         EU6         EU6           Fuel type (Recommended)         Perimium unleaded         Perimium unleaded           Orien wheelds         B Speed Automatic         7 Speed DSG           Performance*         4MOTION all wheel drive           0 - 100 km/h, seconds         8.7         7.2           Fuel Consumption *         6.3         7.3           Combined, L100 km         5.4         6.3         6.3           Cola km/h, seconds         5.4         6.3         6.3           Cola km/h, second km         5.4         6.3         6.3           Cola km/h, second km         5.4         6.3         6.3           Start Urban, L100 km	Installation	Front transverse	Front transverse
Max pover, MV @ rpm110 @ 5000110 @ 4200-6000Wak torque, Mn @ rpm0250 @ 1500-4000320 @ 1450-4200Enhast termission controlThree way catalytic converter and lambda probesThree way catalytic converter and lambda probesEmission evel-sEU6EU6Fuel type (Recommended)Premium unleadedPremium unleadedPriem munleaded95 ROM minimum95 ROM minimumTransmission8 Speed Automatic7 Speed DSGDriven wheel sFront wheel drive40MTION wheel drivePerformance*01.00 - 100 km/h, seconds8.77.2Fuel Consumption **6.37.3Curbanisting (Arm-Need Strutter Stru	Cubic capacity, litres/cc	1.4 / 1395	2.0 / 1984
Max torque, Nm @ rpm         230@ 1250-4000         320@ 1450-4200           Exhaust emission control         Three way catalytic converter and lambda probes         Three way catalytic converter and lambda probes           Euission interel-         EU6         EU6           Fuel type (Recommended)         95 ROM minimum         Premium unleaded           Transmission         85 Peed Automatic         75 Peed DSG           Driven wheels         Front wheel drive         4MOTION all-wheel drive           Performance*         7.2         7.2           Onlined, L/100km         6.3         7.3           Other hy L/100km         6.3         7.3           Other hy L/100km         6.3         7.3           Other hy L/100km         6.3         6.3           Other hy L/100km         5.4         6.3           Other hy L/100km         5.4         6.3           Other hy L/100km         5.5         5           Running Gear         50         55           Suppersion         See Hole on struts with lower A-arms. Anti-roll bar.           Front Axle         Independent, MacPherson struts with lower A-arms. Anti-roll bar.           Steering         Electro-mechanical power assisted rack & pinion steering.           Turing circle         Independen		110 @ 5000	140@4200-6000
Exhaust emission control         Three way catalytic converter and lambda probes         Three way catalytic converter and lambda probes           Emission level-         EU6         EU6           Fuel type (Recommended)         95 ROM minimum         95 ROM minimum           Transmission         85 Speed Automatic         7 Speed DSG           Driven wheels         6 Rom minimum         95 ROM minimum           Performance*         0         0           0 - 100 km/h, seconds         8.7         7.2           Fuel Consumption*         7.2         7.2           Combined, L/100km         6.3         7.3           Code and speed automatic         9.1         6.3           Col 2 emission g/Km         143         167           Fuel tax capacity litres         50         55           Suspension         11.1         164           Fuer tax date         11.4         Independent, four-link with coll springs. Anti-roll bar. Sport suspension.           Fort Axle         Semi-independent, torsion beam axle with coll springs. Anti-roll bar.         Independent, four-link with coll springs. Anti-roll bar. Sport suspension.           Fort Axle         Semi-independent, torsion beam axle with coll springs. Anti-roll bar. Sport suspension.         Independent, four-link with coll springs. Anti-roll bar. Sport suspension.      <		250 @ 1500-4000	320 @ 1450-4200
Emission level-         EU6         EU6           Fuel type (Recommended)         Premium unleaded         Premium unleaded         95 RON minimum           Transnission         85 Boel Automatic         75 peed DSG           Driven wheels         4MOTION All-wheel drive         4MOTION All-wheel drive           Performance"         4MOTION All-wheel drive         4MOTION All-wheel drive           On 100 km/h, seconds         8.7         7.2           Fuel Consumption "         6.3         7.3           Combined, 1/100 km         6.3         9.1           Extra Urban, L/100 km         5.4         6.3           C02 emission g/km-         143         167           Fuel tax capacity litres         50         55           Suspension         54         164           Front Axle         Independent, MacPherson struts with lower A-arms. Anti-roll bar.           Rear Axle         Semi-independent, torson beam axle with coil springs. Anti-roll bar. Sport suspension.           Turring circle         11.1         11.1           Brakes         Ventilated discs         Ventilated discs           Weights         1348         1516           Turding skig's         1348         1516           Towbar Capacities* kg         690 <td></td> <td>Three way catalytic converter and lambda probes</td> <td></td>		Three way catalytic converter and lambda probes	
Puel type (Recommended)     95 RON minimum     95 RON minimum       Transmission     85 peed Automatic     75 peed BGC       Driven wheels     0     75 peed BGC       Performance*     0     75 peed BGC       O - 100 km/h, seconds     8.7     7.2       Fuel Consumption*     0     6.3     7.3       Combined, L100km     6.3     7.3       Urban, L100km     6.3     7.3       C02 emission g/km-     143     6.3       C02 emission g/km-     143     6.3       C02 emission g/km-     143     167       Fuel tank capacity littes     Solo     55       Suspension     Stependent, MacPherson struts with lower A-arms. Anti-roll bar.     Independent, MacPherson struts with lower A-arms. Anti-roll bar. Sport suspension.       Front Akle     Sent-independent, macPherson struts with lower A arms. Anti-roll bar. Sport suspension.     Electro-mechanical power assisted rack & pinion steering.       Front Mark     Ventilated discs     Ventilated discs     Discs       Weights     Discs     Discs     Disc       Turning circle     Discs     Disc       Braked     Discs     Disc       Outputsdel     690     750	Emission level~		
Transmission8 Speed Automatic7 Speed DSGDriven wheelsFront wheel drive4400TI0N all-wheel drivePerformance*8.77.2Combined, L/100km6.37.3Combined, L/100km7.89.1Extra Urban, L/100km5.46.3C02 emission q/km-143167Fuel consumption in5.055Suspension5550Front AxleIndependent, MacPherson struts with lower A-arms. Anti-roll bar.Independent, MacPherson struts with lower A-arms. Anti-roll bar.Rear AxleSemi-independent, dacPherson struts with lower A-arms. Anti-roll bar.Independent, four-link with coll springs. Anti-roll bar.SteeringElectro-mechanical power assisted rack & pinion steering.11.1TorntYentilated discs11.1Front Meed StructDiscs156Weights13481516Tare Mass kg's13481516Tare Mass kg's15001700Braked690750	Fuel type (Recommended)		
Driven wheels     Front wheel drive     4MOTION all-wheel drive       Performance*	Transmission		7 Speed DSG
Performance*     8.7       0 - 100 km/h, seconds     8.7       Combined, L/100km     6.3       Combined, L/100km     7.8       Urban, L/100km     7.8       Extra Urban, L/100km     7.8       C02 emission g/km-     143       Fout Lak capacity litres     50       Suspension     55       Rear Axle     Independent, MacPherson struts with lower A-arms. Anti-roll bar.       Steering     Electro-mechanical power assisted rack & pinion steering.       Iurg circle     11.1       Brakes     11.1       Front     Ventilated dics       Weights     1348       Towbar Capacities* kg     156       Braked     1500       Unbraked     1500		· · · · · · · · · · · · · · · · · · ·	
0 - 100 km/h, seconds     8.7     7.2       Fuel Consumption "     6.3     7.3       Combined, L/100km     6.3     9.1       Urban, L/100km     5.4     6.3       C02 emission g/km-     143     167       C02 emission g/km-     5.4     5.4       C02 emission g/km-     143     167       Fuel tak capacity itres     50     55       Suspension     55     50       Front Axle     Semi-independent, MacPherson struts with lower A-arms. Anti-roll bar. Sport suspension.     Independent, four-link with coil springs. Anti-roll bar. Sport suspension.       Steering     Electro-mechanical power assisted rack & pinion steering.     Electro-mechanical power assisted rack & pinion steering.       Turning circle     11.1     11.1     11.1       Brakes     Ventilated discs     Ventilated discs       Rear Axle     Sess     13.48     151.6       Towbar Capacities* kg     13.48     151.6       Towbar Capacities* kg     690     750			
Fuel Consumption " Combined, L/100km6.37.3Combined, L/100km6.37.3Extra Urban, L/100km5.46.3C02 emission q/km-1436.3Fuel tank capacity litres5055Running Gear5055SuspensionSemi-independent, MacPherson struts with lower A-arms. Anti-roll bar.Independent, MacPherson struts with lower A-arms. Anti-roll bar.Rear AkleSemi-independent, torsion beam axle with coil springs. Anti-roll bar.Independent, four-link with coil springs. Anti-roll bar.BrakesIntegendent of tarks & pinion steering.11.111.1BrakesDiscs0Weights Tare Mass kg's13481516Towhar Capacities" kg Braked15001700Braked050750		8.7	7.2
Combined, L/100km6.37.3Urban, L/100km7.89.1Extra Urban, L/100km5.46.3CO2 emission q/Km-1430Fuel tank capacity litres5055Suspension5555Front AxleIndependent, MacPherson struts with lower A-arms, Anti-roll bar.Independent, MacPherson struts with lower A-arms, Anti-roll bar.Rear AxleSemi-independent, torsion beam axle with coil springs. Anti-roll bar.Independent, four-link with coil springs. Anti-roll bar. Sport suspension.SteeringElectro-mechanical power assisted rack & pinion steering.Electro-mechanical power assiste steeringTurning circle11.111.1Brakes00Front Sk g's00Tare Mass kg's13481516Toxpactities* kg15001700Braked690750			
Urban, L/100km     7.8     9.1       Extra Urban, L/100km     5.4     6.3       C02 emission q/km-     143     167       Fuel tank capacity litres     50     55       Running Gear     50     55       Suspension     Semi-independent, MacPherson struts with lower A-arms, Anti-roll bar.     Independent, MacPherson struts with lower A-arms, Anti-roll bar.       Rear Axle     Semi-independent, torsion bear axle with coil springs. Anti-roll bar.     Independent, four-link with coil springs. Anti-roll bar.       Brakes     Ill.1     Ill.1       Brakes     Ventilated discs     Uentilated discs       Weights     Discs     Discs       Tare Mass kg's     1348     1516       Towhar Capacities* kg     1500     1700       Braked     690     750		6.3	7.3
Extra Urban, L/100km5.46.3C02 emission g/km-143167Fuel tank capacity litres50167Running GearSuspension55SuspensionIndependent, MacPherson struts with lower A-arms. Anti-roll bar.Independent, MacPherson struts with lower A-arms. Anti-roll bar.Rear AxleSemi-independent, torsion beam axle with coil springs. Anti-roll bar.Independent, four-link with coil springs. Anti-roll bar. Sport suspension.SteeringElectro-mechanical power assisted rack & pinion steering.11.1Turning circle11.111.1BrakesDiscsVentilated discsKearDiscsDiscsWeights13481516Tare Mass kg's15001700Braked690750			
C02 emission g/km-       143       167         Fuel tank capacity litres       50       55         Suspension       55       50         Front Axle       Independent, MacPherson struts with lower A-arms. Anti-roll bar.       Independent, MacPherson struts with lower A-arms. Anti-roll bar.       Independent, MacPherson struts with lower A-arms. Anti-roll bar.         Rear Axle       Semi-independent, torsion beam axle with coil springs. Anti-roll bar.       Independent, four-link with coil springs. Anti-roll bar.         Brakes       Electro-mechanical power assisted rack & pinion steering.       Electro-mechanical power assisted rack & pinion steering.         Front       Ventilated discs       Ventilated discs         Rear       Discs       Discs         Weights       1348       1516         Torsked       1500       1700         Braked       690       750			
Fuel tank capacity litres       50       55         Running Gear       Suspension       Suspension       Independent, MacPherson struts with lower A-arms. Anti-roll bar.       Independent, MacPherson struts with lower A-arms. Anti-roll bar.       Independent, MacPherson struts with lower A-arms. Anti-roll bar.       Independent, four-link with coil springs. Anti-roll bar. Sport suspension.         Rear Axle       Semi-independent, torsion beam axle with coil springs. Anti-roll bar.       Independent, four-link with coil springs. Anti-roll bar. Sport suspension.         Steering       Electro-mechanical power assisted rack & pinion steering.       Electro-mechanical power assisted rack & pinion steering.         Turning circle       11.1       11.1       11.1         Brakes       Ventilated discs       Ventilated discs         Rear       Discs       Discs         Weights       1348       1516         Tare Mass kg's       1500       1700         Braked       690       750			
Running Gear         Suspension         Front Axle         Rear Axle         Semi-independent, MacPherson struts with lower A-arms. Anti-roll bar.         Rear Axle         Steering         Turning circle         Brakes         Front         Rear         Discs         Weights         Tare Mass kg's         Tare Mass kg's         Tare Mass kg's         Tare Mass kg's         Braked         1500         Unbraked         690			
Suspension     Independent, MacPherson struts with lower A-arms. Anti-roll bar.     Independent, MacPherson struts with lower A-arms. Anti-roll bar.       Rear Axle     Semi-independent, torsion beam axle with coil springs. Anti-roll bar.     Independent, four-link with coil springs. Anti-roll bar. Sport suspension.       Steering     Electro-mechanical power assisted rack & pinion steering.     Electro-mechanical power assisted rack & pinion steering.       Turning circle     11.1     Electro-mechanical power assisted rack & pinion steering.     Electro-mechanical power assisted rack & pinion steering.       Front     Ventilated discs     Ventilated discs       Rear     Discs     Discs       Veights     1348     1516       Tare Mass kg's     1348     1516       Towbar Capacities* kg     1700     1700       Unbraked     690     750			
Front AxleIndependent, MacPherson struts with lower A-arms. Anti-roll bar.Independent, MacPherson struts with lower A-arms. Anti-roll bar.Rear AxleSemi-independent, torsion beam axle with coil springs. Anti-roll bar.Independent, four-link with coil springs. Anti-roll bar. Sport suspension.SteeringElectro-mechanical power assisted rack & pinion steering.Electro-mechanical power assisted rack & pinion steering.Turning circle11.1Electro-mechanical power assisted rack & pinion steering.Electro-mechanical power assisted rack & pinion steering.BrakesVentilated discsVentilated discsVentilated discsRearDiscsDiscsDiscsWeights134815001700Tare Mass kg's15001700Unbraked690750	-		
Rear AxleSemi-independent, torsion beam axle with coil springs. Anti-roll bar.Independent, four-link with coil springs. Anti-roll bar. Sport suspension.SteeringElectro-mechanical power assisted rack & pinion steering.Electro-mechanical power assisted rack & pinion steering.Turning circle11.111.1BrakesVentilated discsVentilated discsFrontDiscsDiscsWeights13481516Tare Mass kg's1516Towbar Capacities* kg15001700Unbraked690750		Independent, MacPherson struts with lower A-arms, Anti-roll bar,	Independent, MacPherson struts with lower A-arms, Anti-roll bar, Sport suspension,
SteeringElectro-mechanical power assisted rack & pinion steering.Electro-mechanical power assisted rack & pinion steering. Progressive steeringTurning circle11.111.1BrakesVentilated discsVentilated discsFrontVentilated discsVentilated discsRearDiscsDiscsWeights1516Tare Mass kg's1516Towbar Capacities* kg15001700Unbraked690750			
Turning circle     11.1       Brakes     11.1       Front     Ventilated discs       Rear     Discs       Weights     Discs       Tare Mass kg's     1516       Braked     1500       Unbraked     690			
BrakesFrontVentilated discsVentilated discsRearDiscsDiscsWeightsDiscsDiscsTare Mass kg's13481516Towbar Capacities* kgTombar Capacities* kgTombar Capacities* kgBraked15001700Unbraked690750			
RearDiscsWeightsTare Mass kg's1348Towbar Capacities* kg1516Braked1500Unbraked690750			
RearDiscsWeightsTare Mass kg's1348Towbar Capacities* kg1516Braked1500Unbraked690750	Front	Ventilated discs	Ventilated discs
Tare Mass kg's1348Towbar Capacities* kg1516Braked1500Unbraked690750			
Towbar Capacities* kgBraked1500Unbraked690750	Weights		
Braked         1500         1700           Unbraked         690         750		1348	1516
Braked         1500         1700           Unbraked         690         750	Towbar Capacities≠ kg		
		1500	1700
Towbar Load Limit 80 80	Unbraked	690	750
	Towbar Load Limit	80	80

~ Emission level according to European Regulation (EC) No. 715/2007 and Regulation (EC) No. 692/2008, UN ECE R83/06 and later amendments.

\*The Start/Stop system is designed to reduce fuel consumption and CO2 emissions. It achieves this by automatically switching off the engine while the vehicle is stationary and then starting it again automatically when the driver wants to drive off. There are certain operating conditions where the Start/Stop system is deactivated (e.g. during engine warm-up), please refer to the owner's manual for full operating information.

# Please note figures are sourced from overseas data where equipment levels by model variant may vary.

# Please note towbar capacities are applicable to the Genuine Volkswagen Accessory towbar. Volkswagen Group Australia does not endorse or will not be held liable for any claim, loss or damage arising from the use or fitment of electronic trailer brakes.

\*\* Fuel consumption figures according to ADR 81/02 derived from laboratory testing. Factors including but not limited to driving style, road and traffic conditions, environmental influences, vehicle condition and accessories fitted, will in practice in the real world lead to figures which generally differ from those advertised. Advertised figures are meant for comparison amongst vehicles only.

¤ Please note running clearance measurement may vary with wheel size, tyre pressures, tread depth.

### **Technical Specifications**

Style	R-Line
1.4 litre TSI	2.0 litre TSI
4251	4236
1819	1819
1599	1587
2603	2596
1545	1543
1537	1548
155	155
445	392
1290	1237
830	830
1532	1532
1011	1011
	1.4 litre TSI         4251         1819         1599         2603         1545         1537         155         445         1290         830         1532



¤ Please note running clearance measurement may vary with wheel size, tyre pressures, tread depth. # Please note figures are sourced from overseas data where equipment levels by model variant may vary.

# Glossary

### 4MOTION<sup>^</sup>

An all-wheel drive system that provides the best possible traction at all road speeds, in all weather and road conditions. An electronically controlled multi-plate clutch directs torque to the axle with the best traction.

When operating under a relatively low load or when coasting, power is primarily distributed to the front axle, thus saving fuel. However, the rear axle can be variably engaged in fractions of a second whenever necessary, even before any wheel starts to slip and therefore reducing the potential for a loss of traction. The wheels of the T-Roc are prevented from spinning even when driving off and accelerating.

Activation of the multi-plate clutch is based primarily on the engine torque demanded by the driver. In parallel, a system within the all-wheel drive control unit evaluates such parameters as wheel speeds and steering angle.

#### **Adaptive Chassis Control\***

The electrically controlled dampers of adaptive chassis control constantly adjust to the road conditions, the driving situation and driver's requirements. Selected via and integrated within the functionality of the Driving Profile Selection, the driver can choose between three damper settings – Normal, Comfort and Sport.

Starting from the normal setting, the driver can change the basic character of the car towards sporty or more comfort-oriented driving. In each setting, the adaptive chassis control adjusts the damping to the particular driving situation (up to one thousand times per second) which means it offers an optimum level of driving comfort and enjoyment at all times. Particularly on windy roads and poor surfaces, using adaptive chassis control offers sporty and yet comfortable driving.

### Adaptive Cruise Control (ACC)

Adaptive Cruise Control (ACC) is an extension of the conventional cruise control system with advanced capabilities based on a radar sensor. When ACC is activated, the vehicle automatically brakes and accelerates to a speed and distance set by the driver.

If the T-Roc approaches a slower vehicle, the ACC brakes the car to the same speed and maintains the pre-selected distance. Even when a vehicle pulls into the same lane in front of you or slows, your vehicle is automatically decelerated to the pre-selected distance. If the vehicle ahead moves out of your lane, the T-Roc then accelerates up to the preset desired speed.

Deceleration of the vehicle may take place via intervention in the engine management system. If deceleration via engine torque is not sufficient, brake intervention takes place, braking the vehicle to a standstill if the traffic situation necessitates. ACC can be reactivated automatically by depressing the accelerator pedal.

The dynamics of the ACC system can by individually varied by selecting one of the driving programs from the driver profile selector.

Adaptive Cruise Control (ACC) cannot replace the driver's attentiveness. The driver is still legally responsible for the vehicle and must monitor the speed and distance in relation to other vehicles. The ACC system should not be used on winding roads or in adverse weather conditions such as heavy rain.

#### Anti-lock Braking System (ABS)

When braking, wheel speed sensors measure the road wheel speed and should one or more wheels start to lock the ABS system reduces brake pressure to that wheel. This prevents the wheels from locking during heavy or emergency braking, enabling the vehicle to remain steerable.

#### Anti-Slip Regulation (ASR)

ASR is a traction control system that prevents the wheels from spinning under acceleration by reducing engine torque.

#### Auto Hold function<sup>^</sup>

As soon as the vehicle comes to a complete stop, the ABS hydraulic unit stores the vehicles final braking pressure. So even when you take your foot off the brake pedal, all four wheels brakes remain applied, providing increased comfort in stationary traffic. This function is released automatically when you drive off again.

#### **Brake Assist**

During emergency braking, Brake Assist aids the driver by increasing the brake pressure automatically to a level exceeding the locking limit. The ABS is thus quickly brought into the operating range, which enables maximum vehicle deceleration to be achieved.

### Direct Shift Gearbox (DSG)<sup>^</sup>

DSG is a manual gearbox in which the gearshifts are controlled electronically. What makes the DSG unique is that it has 2 separate gear sets operated by 2 clutches. The benefit of 2 gear sets and 2 clutches is that one gear set and clutch is engaged driving the vehicle with the second disengaged clutch having already pre-selected the next gear awaiting for power to be transferred. As the next gear has already been pre-selected prior to power being applied, the gear change only takes 3-4 100ths of a second. There is virtually no interruption to power, traction or acceleration. The DSG also offers Tiptronic gear selection and sports mode.

#### Driving Profile Selection with 4MOTION Active Control<sup>^</sup>

Driving profile selection provides the driver with a wide-ranging choice of settings that can be made to the vehicle according to the driver's preferences. The driver has the option of choosing between the following driving profiles: Normal, Sport, Eco, Comfort\* and Individual. The Normal profile offers a comfortable but dynamic driving style. Sport provides faster response of the accelerator pedal, sportier damping and steering, while the automatic or DSG switches to Sport mode. Eco mode has been designed to enhance fuel efficiency by adapting engine performance, earlier gearshift points and consumption-optimised control of the air conditioning system. Comfort\* mode offers a more relaxed and comfortable driving experience, primarily through the softer suspension setting of the (optional) adaptive chassis control. The Individual setting allows the driver to separately set various parameters including steering, engine, Adaptive Cruise Control (ACC) and air conditioning.

4MOTION Active Control<sup>^</sup> provides for the convenient selection of on-road and off-road driving profiles for a model equipped with 4MOTION by means of a rotary dial. Rotating the dial selects one of four special all-wheel drive modes: Snow, On-road, Off-road (automatic configuration of the off-road parameters) and Offroad individual (variable settings).

#### **Electronic Brake-pressure Distribution (EBD)**

Electronic, more sophisticated means of regulating the ratio of front/rear brake pressure. Settings are varied according to driving and load conditions to ensure each wheel is braked to the optimum extent.

### **Electronic Differential Lock (EDL)**

EDL improves driving and steering characteristics when accelerating on road surfaces where each wheel has a different degree of traction. The system operates automatically and is combined with the ABS system. Using the ABS wheel sensors, EDL monitors the speed of the individual driving wheels. When a difference in driving wheel speed is detected (i.e. when one wheel starts to spin due to differences in road surfaces, e.g. due to water or dirt) the system brakes the spinning wheel, transferring engine power to the wheel with the best traction

## Glossary

#### **Electronic Stabilisation Program (ESP)**

ABS and ASR traction control systems are integrated into the Electronic Stabilisation Program (ESP). In short, ESP helps ensure that the vehicle goes where you steer it even in extreme driving conditions. The ESP system constantly compares the actual movement of the vehicle with pre-determined values and should a situation arise where the vehicle starts to skid, ESP will apply the brakes to individual wheels and automatically adjust the engine's power output to correct the problem. ESP prevents the vehicle from losing control when trying to avoid an accident, for example. It also reduces the effects of understeer or oversteer.

#### **Emergency Assist**

Emergency Assist monitors the driving characteristics and recognises, within the limits of the system, if the driver suddenly becomes incapable of driving (due to the vehicle not being controlled).

Emergency Assist detects a lack of activity on the part of the driver and issues repeated visual and acoustic warnings and initiates a quick jolt of the brakes and tensioning of the driver's seatbelt to request the driver to take control of the vehicle.

If the driver remains inactive, the system automatically controls acceleration, braking and steering to slow the vehicle down and keep it in the lane. If there is sufficient stopping distance, the system decelerates the vehicle to a complete stop and switches on the electronic parking brake automatically, parking position is engaged, the doors are unlocked and the interior lighting switched on.

When Emergency Assist is actively controlling the vehicle, the hazard warning lights are switched on and the vehicle horn may sound to warn other road users. Ideally this will prevent a collision, or at least reduce its severity.

Emergency Assist cannot replace the driver's attentiveness. The driver is still legally responsible for the vehicle and must monitor the speed and distance in relation to other vehicles. Emergency Assist utilises both the Adaptive Cruise Control (ACC) and Lane Assist driver assistance systems. The ACC system should not be used on winding roads or in adverse weather conditions such as heavy rain. The system will not work if there are no recognisable lane markings. The camera vision can be reduced by rain, snow, heavy spray or oncoming lights. This and vehicles in front of you can lead to the lane markings not being recognised by the Lane Assist system.

### **Extended Electronic Differential Lock (XDL)**

XDL is an extension of the Electronic Differential Lock (EDL) function. When cornering, XDL responds to the load relief at the driven wheel/s on the inside of a corner. The ESP hydraulics are used for the XDL to apply pressure to the wheel on the inside of the corner in order to prevent wheel spin. This improves traction and reduces the tendency to understeer. As a direct result of the one-sided and precise braking pressure, cornering is sportier and more accurate.

#### **Fatigue Detection**

The driver Fatigue Detection system automatically analyses the driving characteristics and if they indicate possible fatigue, recommends that the driver takes a break. The system continually evaluates steering wheel movements along with other signals in the vehicle on motorways and others roads at speeds in excess of 60 km/h, and calculates a fatigue estimate. If fatigue is detected, the driver is warned by information in the Multi-function Display and an acoustic signal. The warning is repeated after 15 minutes if the driver has not taken a break.

Fatigue Detection cannot replace the driver's attentiveness. The driver is still legally responsible for the vehicle and therefore determining whether or not they are fit to drive. A driving time of 15 minutes is required in order to assess the driver correctly. The functionality of the system is restricted given a sporty driving style, winding roads and poor road surfaces.

### Front Assist with Pedestrian and Cyclist Monitoring functions

The Front Assist ambient traffic monitoring system uses a radar sensor and multi-function camera to detect critical distance situations and thus help to shorten the braking distance, reducing the risk of a rear-end collision.

If a vehicle is detected ahead of you in the lane, the distance and the speed relative to it are calculated. If the gap is closing too fast, Front Assist initially warns the driver by means of an audible as well as a visual signal. At the same time, the brake pads are brought into contact with the brake discs and the sensitivity of the Brake Assist is increased. This primes the braking system for a possible emergency stop. Furthermore, an automatic jolt of the brakes warns the driver of the danger. If the driver also fails to react to the warning jolt, Front Assist brakes automatically, helping to avoid a collision or reduce the severity of the accident.

At vehicle speeds below 30km/h, the system monitors the area ahead of the car for vehicles which might present a threat of collision. If a collision is likely, the brakes are first pre-charged and makes the Brake Assist system is made more sensitive: if the driver should notice the risk, the car is ready to respond more quickly to their braking action. However, if the driver still takes no action and a collision becomes imminent, emergency braking is independently applied. If the driver intervenes to try to avoid the accident, either by accelerating hard or by steering, the system will deactivate and allow the driver to complete the avoidance manoeuvre.

Pedestrian Monitoring is an extension of the Front Assist monitoring system. The system uses a radar sensor in the radiator grille and windscreen mounted multi-function camera to monitor the area in front of the vehicle and within the limits of the system, register certain situations, for example a pedestrian stepping onto the road suddenly. The system then gives an immediate acoustic and visual signal to warn the driver. If the driver does not brake, the system initiates a jolt of the brake as a warning about the critical situation, while at the same time preparing for hard braking. If the driver fails to react, the system automatically performs emergency braking, within system limits. Ideally this will prevent a collision, or at least reduce its severity.

Front Assist with Pedestrian Monitoring cannot replace the driver's attentiveness. The driver is still legally responsible for the vehicle and must monitor the speed and distance in relation to other vehicles.

### Hill Start Assist (HSA)<sup>^</sup>

Hill Start Assist (HSA) holds the vehicle when the foot brake is released by temporarily locking the brake pressure (for a maximum of 1.5 seconds) to provide comfortable starting-off without rolling back. Hill Start Assist (HSA) operates on inclines greater than 5%.

#### Lane Assist

Lane Assist is a lane departure warning system that is designed to help reduce the likelihood of the vehicle leaving the road or crossing into on oncoming lane and therefore the risk of accident as a result of driver distraction or a lapse in concentration.

The Lane Assist system monitors the road ahead with the aid of a camera (located near the interior rear-view mirror) which recognises lane markings and evaluates the position of the vehicle. If the vehicle starts to leave the lane, the Lane Assist system takes corrective steering action. If this is not sufficient the driver is warned about the situation by a steering vibration and is asked to take over the steering. Additionally, if no active steering movements by the driver are recognised for longer than approximately 8 seconds, a message will appear in the Multi-Function Display in conjunction with a warning tone. The corrective steering function can be overridden by the driver at any time and the system does not react if the turn indicator is set before crossing a lane marking.

Lane Assist cannot replace the driver's attentiveness. The driver is still legally responsible for the vehicle and therefore staying in the lane at all times. The system will not work if there are no recognisable lane markings. The camera vision can be reduced by rain, snow, heavy spray or oncoming lights. This and vehicles in front of you can lead to the lane markings not being recognised by the Lane Assist system. The Lane Assist system does not activate at a vehicle speed of less than 65km/h.

## Glossary

### Light Assist

Light Assist provides enhanced comfort and safety on the road by means of automatic high beam control. A camera on the interior mirror observes the traffic above 60 km/h and in complete darkness, Light Assist automatically switches on the high beam headlights. The system detects vehicles travelling ahead, as well as oncoming traffic and automatically dips the headlights before they are dazzled. Automatic alternation between high beam and low beam headlights ensures optimum illumination of the road ahead.

#### Manoeuvre braking

Manoeuvre braking assists the driver to avoid or reduce damage in a potential collision by initiating emergency braking. It supports the driver during forward and reverse manoeuvring in a speed range of a maximum 10 km/h. If the risk for an accident is recognised, emergency braking is initiated to minimise possible damage.

Manoeuvre braking cannot replace the driver's attentiveness. The driver is still legally responsible for the vehicle. The object must be detected by the sensors. If the driver notices a risk that pedestrians, other vehicles or objects could be damaged they need to react accordingly and stop the vehicle.

#### Multi-collision brake

The multi-collision brake has been designed to provide effective assistance for the driver in the moments after an accident. Multi-collision brake triggers automatic controlled braking once an initial collision has been detected so as to reduce the intensity of further accidents after a collision and can help prevent follow-on collisions with oncoming traffic.

The triggering of the multi-collision brake is based on a collision being detected by the airbag sensors. The ESP control unit limits the deceleration of the vehicle by the multi-collision brake to a defined value and vehicle speed. The vehicle can still be controlled by the driver, even when automatic braking is taking place. The driver can interrupt the multi-collision braking at any time by accelerating or braking even more strongly.

### Park Assist

The third generation Park Assist system actively helps the driver when entering or reversing into 90° parking bays, as well as reversing into and driving out of parallel parking spaces. The system works by using sensors mounted either side of the front and rear bumpers together with parking distance sensors front and rear. To park, the driver simply presses the Park Assist button to select the type of parking manoeuvre and uses the appropriate indicator as the car slowly passes the potential parking space. Sensors scan the size of the parking space as the car is driven past and the driver is alerted if the parking space is big enough. If there is sufficient space, the driver stops the car, selects the correct gear and lets go of the steering wheel.

Park Assist will alert the driver of the intended path and subsequently the appearance of obstacles in the Multi-Function Display, within the driver's field of vision. Park Assist then actively supports the driver by taking over the steering control and parks the vehicle in the available space using the ideal course, if necessary with several moves. The driver can however take over the control of the steering at any time and end the automatic parking procedure.

Park Assist cannot replace the driver's attentiveness. The driver is still legally responsible for the vehicle. If the driver notices a risk that pedestrians, other vehicles or objects could be damaged or if they are uncertain of the risk, they will need to react accordingly and stop the vehicle, ending the function.

### Side Assist with Rear Traffic Alert

Side Assist with Rear Traffic Alert system supports the driver in assessing and avoiding dangerous situations, especially in critical situations, e.g. city and heavy traffic. Side Assist detects cars and motorcycles next to and up to 50m to the right and left behind your own vehicle and highlights these vehicles via a LED indicator in the door mirror at speeds above 15km/h. If you indicate to change lanes, the system calculates whether one of them could be dangerous due to position and speed and if deemed necessary will draw attention to this by flashing noticeably. In this instance, Lane Assist can also apply corrective steering to help avoid a collision.

Rear Traffic Alert monitors the traffic crossing behind the vehicle when reversing out of a parking space or manoeuvring. Utilising the Side Assist radar sensors in the rear bumper the system warns the driver of approaching traffic via an audible warning followed by a visual message in the Optical Parking System (OPS) and can also provide braking intervention if necessary to help avoid a collision.

Side Assist with Rear Traffic Alert cannot replace the driver's attentiveness. The driver is still legally responsible for the vehicle and must monitor the speed and distance in relation to other vehicles.

#### **Travel Assist**

Travel Assist is an assistance system for partly automated driving. At the push of a button, Travel Assist can support the driver in monotonous and tiring driving situations commonly encountered on long motorway journeys. This system combines the functions of Adaptive Cruise Control (ACC) and Lane Assist with adaptive lane guidance to accelerate, brake and maintain the vehicles position within its lane. The capacitive steering wheel can detect whether the driver's hands are on the steering wheel in readiness to steer the vehicle and will issue a visual and audible warning when not detected.

Travel Assist cannot replace the driver's attentiveness. The driver is still legally responsible for the vehicle and must monitor the speed and distance in relation to other vehicles. Travel Assist has been developed for use only on motorways. The ACC system should not be used on winding roads or in adverse weather conditions such as heavy rain. The system will not work if there are no recognisable lane markings. The camera vision can be reduced by rain, snow, heavy spray or oncoming lights. This and vehicles in front of you can lead to the lane markings not being recognised by the Lane Assist system.



# **T-Roc**

Volkswagen Group Australia Pty Ltd 895 South Dowling Street, Zetland NSW 2017 ABN 14 093 117 876

Produced in Australia October 2023

Publication: VWPTROCMY24

Important information Apple CarPlay<sup>®</sup> is a registered trade mark of Apple Inc. Android Auto<sup>™</sup> is a registered trade mark of Google Inc. Bluetooth<sup>®</sup> is a registered trade mark of Bluetooth SIG Inc.

Volkswagen is distributed by Volkswagen Group Australia Pty Ltd, 895 South Dowling Street, Zetland NSW 2017. ABN 14 093 117 876. Specifications are as planned at October 2023, for Model Year 2024 and are subject to change without notice or obligation. All information is this specification sheet is correct at the time of publication, however variations may occur from time to time and Volkswagen, in so far as it is permitted by law to do so, shall not be liable in any way as a result of any reliance by any person on anything contained in this specification sheet. Authorised Volkswagen dealers will provide up-to-date information on model application, design feature, prices and availability on request.